

Established 1991

#### Halton Hills Quilters Guild

P.O. Box 74064, 260 Guelph Street Georgetown, Ontario, L7G 5L1 www.hhqg.ca

2020 - 2021 Executive

### Halton Hills Quilters' Guild Newsletter

October 2020



Meetings Held At:

Hillcrest United Church 8958 Trafalgar Rd., North of Steeles Ave., near Hornby 7pm - 4<sup>th</sup> Monday of the month Sept – June, except Dec

#### **President's Message**

Where did September go? It just flew by and now we are well into October with cooler nights. Aren't we happy we have all those warm, cozy quilts to keep us warm?



September saw our first guild meeting by Zoom. We feel it was quite successful. Who could have anticipated that the host's hydro would shut down during the meeting, kicking her off? We are wondering if we should start looking for treadle machines in Case of future blackouts. We were also thinking that the snacks weren't up to the usual high standard at the meetings, but then realized that was our own fault!

We hope you are enjoying lots of time to quilt. Does anyone think they will run out of fabric soon?

See you on Zoom on October 26th.

Remember to:

Go with the Flo and Marian....

Page 1 of 13

Co-Presidents:	Flo Belford
	905-876-0267
	Marian Baidacoff
	905-702-1162
Past President:	Sue Luque
	905 - 877-8602
	Teresa Jarvis
	289-878-7365
Vice President:	Mary Dodd
	905-542-0010
Treasurer:	Judy Mair
	905-450-6804
Secretary:	Nancy Perreault
	647-227-9190
Website:	Sue Luque
Program:	Irene Rushworth
	416-371-2621
Membership:	Barbara Sinclair
	416-970-9424
Library:	Sheilagh Yuschyshyn
	647-449-7735
Workshops:	Ida Jenkins
	416-744-3874
Community	Vivian Desrochers
Outreach:	905-878-7964
Publicity:	Joan Lovegrove
	905-877-8032
Newsletter:	Irene Rushworth

#### **Non-Executive Positions**

BOM:	Mary Dodd
	Irene Rushworth
Hearts & Hugs:	June Ball
50/50 Draw:	Jane Symmes
Photographer:	Marian Baidacoff
Snacks:	Joy Schmidt
	Maryann Ellwood
Facebook:	Marg Newey
Postcard	Sue Luque
Exchange:	

**Program - Irene Rushworth** 

Please welcome our October speaker:

Roseline Dufour roselineduf@hotmail.com



On our Zoom meeting, Roseline will be sharing a presentation called:

My Ongoing Quilting Journey and My Tools.....

My name is RoselineDufour. I was born and raised in Northern Ontario in a small community called Smooth Rock Falls. My mother and paternal grandmother influenced me through their handwork to start quilting when I retired in 2004. I became a **self-taught quilter**. From the onset, I have looked for **techniques** that I have adapted to my own personal needs. I will be sharing them with you as I show numerous quilts that I have constructed. Needle-turn appliqué is my forte but I do enjoy other forms of quilting. Walking foot and free motion quilting on my domestic machine, now my present interest, will be featured in my ongoing quilting journey trunk show. I am very humble to be able to share with you my quilts and maybe inspire your next quilting project.



Your best work deserves a great finish!

Custom and Edge to Edge quilting

30% off your first quilt Free return shipping in Canada

Quick turnaround times Local sunroom drop-off/pick up available

### 519-741-4882

45 Bock Street, New Dundee, ON

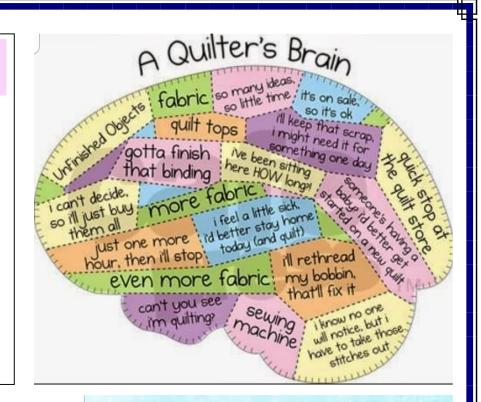


#### <u>Hearts & Hugs – June Ball</u>

I hope everyone is keeping well. Please let me know if anyone needs a hug during these very difficult times.

If you know of anyone who needs a hug, please let me know.

> 905-873-2261 jungmaryball@gmail.com





FOR SALE: Singer Touch & Sew Includes all accessories, walnut cabinet and bench

Asking \$150.00 or best offer.

Please contact: Lynne at <u>anvalyn@gmail.com</u>



## THERE SHOULD BE AN EIGHTH Day of the week called

Quiltday

## WHERE ALL YOU DO IS QUILT All Day Long...



Owl Be Sewing 2-118 Inspire Blvd Brampton Ontario L6R 3X8 Canada

www.owlbesewing.ca facebook.com/OwlBeSewing



Page 3 of 13

#### Post Card Exchange 2020-2021 - Sue Luque

#### Hello Everyone,

We have **9 people** signed up for the Post Card Exchange!

I will send out the list of names in a week after this newsletter goes out for last call.

If you are not sure what a quilted post card is, the top of the card can be any method you choose.

You can piece, appliqué, embroider, threadpaint/stitch (use those decorative stitches on your sewing machine), embellish, paint, stamp, etc.





Let your creativity flow. There are many websites on-line devoted to post cards. Search under Fabric Post Cards.



If you see me with a seam rippor ...

Now is not the time.

Page 4 of 13

#### <u> Treasury Report – Judy Mair</u>



This month there is not too much to show, but with regards to the e-transfers, they are going fairly smooth with one exception. As you know you do need to use a <u>question</u> that I must answer, but this information is not displayed when your bank sends me the email. After you complete the entries on the bank, you do need to email me a separate email with the <u>answer</u> I am required to enter.

To help clarify things going forward, I suggest your question to be "what am I paying" and of course the answer would be "membership". Hope this is acceptable for those still planning on using the e-transfer format.



YOUR TRUSTED PFAFF DEALER

PFAFF



1 Dufferin Street, Cookstown, Ontario LoL 1L0 705-458-4546 | info@countryconcessions.com WWW.COUNTRYCONCESSIONS.COM FACEBOOK: COUNTRYCONCESSIONSCOOKSTOWN



#### 2020 – 2021 Block of the Month! Mary Dodd & Irene Rushworth



Quilters, we hope you are enjoying these interesting 6 inch blocks from our Block of the Month installments. This Month: Four Patch Block 2, 3

The **house block** will also keep you busy.

It will be very interesting to see how these turn out with each person's colour choices. Hope you are ready for your next installment! You can still join the fun; just let us know and we can add you to the list!!



Page 5 of 13

## facebook

HALTON HILLS QUILTERS' GUILD.

https://www.facebook.com/search/top/?q=halto n%20hills%20quilters%E2%80%99%20guild

Please choose the option to "Join Group" and I will add you.

"The Facebook group belongs to all of us so let's use it to keep in touch in between meetings. You can add your own photos and messages to share ideas or ask questions"

#### Margaret

margaretnewey@hotmail.com

#### <u> Membership – Barbara Sinclair</u>

Please welcome new member: Lynne Maramieri

#### And returning member: Sheila Dishington



This will serve as last Call for renewing membership dues and for forms to be submitted.

If you have chosen not to renew, we will be very sorry to see you go! But we understand and we hope you will hurry to come back to us soon!!



SALES & SERVICE 386 WOOLWICH STREET GUELPH, ONTARIO N1H 8L2 519-822-9910 FAX 519-822-3145 Nancy Caravaggio

You know you're a quilter when the only scraps under your dining room table are fabric.

#### Newsletter Deadline

Nov 6, 2020 Thanks, Irene



#### Newsletter Advertising

#### **Monthly Fees:**

Business card AD for \$10, \$5 for members <sup>1</sup>/<sub>4</sub> page AD for \$20, \$10 for members <sup>1</sup>/<sub>2</sub> page AD for \$40.00, \$20 for members Full page AD for \$75.00, \$35 for members

#### -

#### Oh Look, Fabric! Modern Fabric • Workshops • Handmade Gifts Andrea DiMaso Owner 221 Main St. E., Milton, ON L9T 1N9 Website: ohlookfabric.com Email: ohlookfabric@yahoo.com Cell: 905-691-7765 © ff E @ohlookfabric



#### 2019 – 2020 President's Challenge – Wrap Up! Teresa Jarvis



"It's A Wonderful World " for the October reveal.

I would like to remind members to send in their pics for Teresa's President Challenge 2020.

Label them as such (different from Show and Share), so they can be kept together!

Then there will be a draw for 2 prizes!!!!

Don't forget to send in a blurb about your work, or you Can talk about it yourself on the Zoom meeting.



Page 7 of 13

#### Quilting and Sewing – Tips and Tricks

Hi Everyone, Here is the second installment of my Ouilting/Sewing Tips and Tricks!!! Hope you enjoy!! !rene



MONICA CURRY QUILT DESIGNS



Have you ever been 'gifted' fabric, that you are not sure what the content is?

The ladies at So Sew Easy put together a good video on how to determine if your fabric is synthetic or the real deal.

It's important to know what you're working with before it's too late. Case in point, I once made a whole wack of HSTs and when I went to press my first batch, one triangle on every HST shrunk because I didn't realize it was polyester/cotton.

Why did the triangles shrink? The poly fibers in the fabric melted from the hot iron. Poly is short for polyethylene aka plastic!!!!

Here is a video (5 min) that will help you figure out what is in the fabric you are using!

How to test fabric for fiber content in ONE EASY STEP!!!

https://cutstitchandpiece.blogspot.com/2016/04/test-your-mystery-fabricstips-for.html



Page 8 of 13

#### Community Outreach Coordinator - Vivian Derochers

I hope you have all had a wonderful Thanksgiving...even though these are strange and difficult times, we have much to be thankful for. The zoom meeting was well attended and helped to bring us together.

Please continue to make **Christmas placemats** and **Quilts of Valour** blocks since they are still needed. I am still considering the logistics of collecting these...any ideas from our members would be appreciated. My thought is, if you have any to contribute, I could meet you in my condo lobby to pick them up. Please contact me by email or phone and we could make arrangements.

Thank you and happy sewing!!



Community Outreach



#### Christmas Placemats Reminder

This is a little reminder that we Can always use more Christmas placemats for the Meals on Wheels program.

Since you may have extra time on your hands thought you might not mind a request about this.





### **CANADA'S NATIONAL QUILT EVENT** Where Quilters Meet



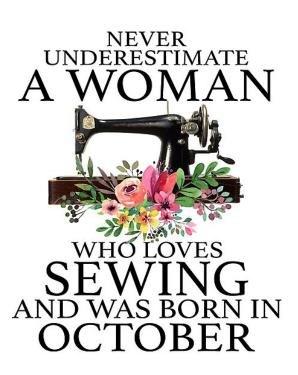
2021

6900 Airport Road, Toronto ON June 16, 17 and 18: 9:30am to 6:00pm June 19: 9:30am to 4:00pm https://canadianquilter.com/registration/

#### National Juried Show **CALL FOR ENTRY**

The next National Juried Show (NJS) show will take place at Quilt Canada 2021, June 16 to 19, 2021 at the International Centre, Mississauga ON. Entries for the 2021 NJS will be accepted commencing December 1, 2020 and will close as of February 26, 2021 at 12:00 pm (noon)

https://canadianguilter.com/2021-national-juried-show-call-for-entry/





No, I won't hem your pants.




Page 10 of 13

#### Sept 2020 Guest Speaker Megan Little - Photos by Marian Baidacoff

## Our Speaker ~ Megan Little


## Little and Big Quilts



Page 11 of 13

#### Sept 2020 Zoom Meeting #1!!!! - Photos by Marian Baidacoff

# Zooming...



Page 12 of 13

#### September 2020 Show and Share - Photos by Marian Baidacoff



Page **13** of **13**